Regional Municipality of Wood Buffalo Library Board

Financial Statements for the year ended December 31, 2018


Prepared for Council Meeting

Presenter: Melissa Flett, Director

Amanda MacPherson, Chair

Date: April 9, 2019




















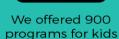


In addition to 105,242 website visits











308 for adults and seniors



And 63 for families

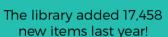


34,397 people attended in total

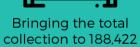


Our service is delivered by 57 dedicated staff











There were 42,254 downloads of e-Content



And 59 amazing volunteers



2018 Output Measures

- 250,000 in person visits to the Library ↑ 1.4%
- 19,150 new items added to our collection ↓8.8%
- 230,000 items circulated ↑ 16.1%
- 78,000 reference questions answered ↑ 26.6%
- 1,271 programs offered and 34,026 participants $\sqrt{24.9}/\sqrt{7.5}$ %
- 389 rural visits **155.9%**
- 24,000 computer workstation sessions ↑18.5%

www.wbrl.ca 3



What makes WBRL super?

- It meets the needs and expectations of our community by providing so many great programs and events for all age groups.
 Nobody gets left out! It is one of my favorite places to bring my kids in Fort McMurray.
- WBRL consists of undeniably affecting books, games, and movies; an individual can gain insight on different cultural values, beliefs, and worldviews (including the Aboriginal people of Canada) and can excel at their studies as the availability of books of education flourishes.



Statement of Financial Position

For the year ended December 31, 2018

(in thousands)

	2018	2017
Current Assets	2,930	2,508
Non-Financial Assets	1,654	1,603
Liabilities	1,084	427
Net Assets	3,500	3,684



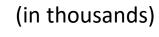
Statement of Operations Summary


For the year ended December 31, 2018 (in thousands)

	2018	2017
Revenues	5,230	5,823
Expenses	5,413	5,728
Surplus/(Deficit)	(183)	95



Revenue Sources










	RMWB	Provincial Grant	Other income
	Operating Grant		
2 017	4,794	706	323
2018	4,210	694	326



Operating Expenses

(in thousands)



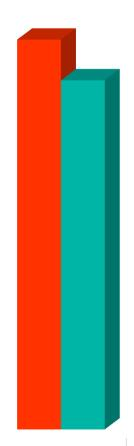






	Wages and Benefits	Rent	Amortization	General Operations	Program & Events	Library Services
2017	3,805	530	594	398	243	158
2018	3,725	557	424	332	216	159





Capital Expenses

(in thousands)









	Print and	RFID System	Furniture &	Computer	Leasehold
	Media		Equipment	Hardware &	Improveme
	Collection			Software	nts
2017	374	0	26	29	3
2018	335	56	60	7	6



WBR wood buffalo regional library

On behalf of the **Regional Municipality of Wood Buffalo Library Board** and the **management**and **staff** at **Wood Buffalo Regional Library**, we wish to "Thank You" for your ongoing support!